The 8th Workshop on GHG Inventories in Asia (WGIA8) 13-16 July 2010, Vientiane, Lao PDR

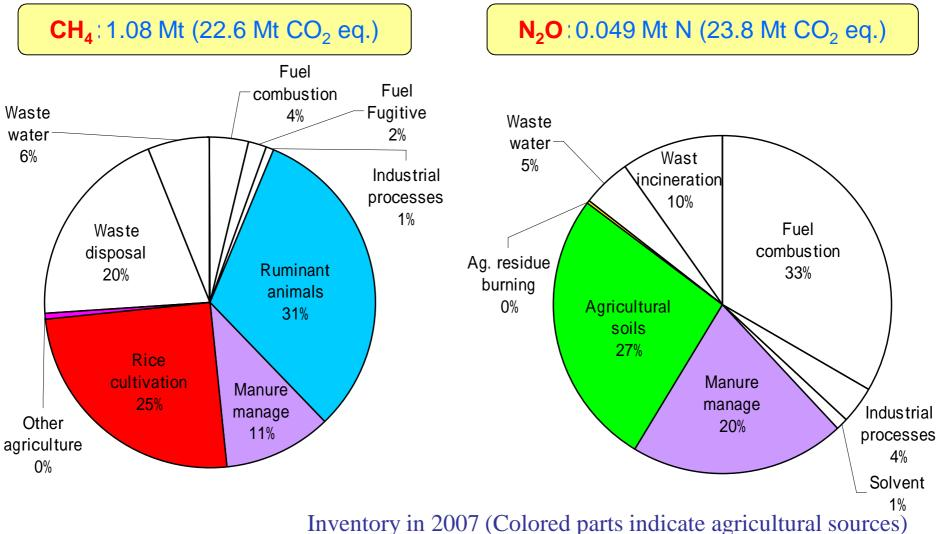
# Recent Research Progress for Improving Japanese GHG Inventories of Agricultural Soils

### Kazuyuki Yagi

National Institute for Agro-Environmental Sciences, Tsukuba, Japan



### National Inventory for Japan Anthropogenic Sources for CH<sub>4</sub> and N<sub>2</sub>O



and multale agricultur

## National Inventory for Japan Summary of Agricultural Soils

Category			EF	AD	note
6.4	Rice cultivation		Tier 2	Tier 2	Specific EFs for soil type and org. amendment
6.5.1	Direct N <sub>2</sub> O	Synthetic fertilizers	Tier 2	Tier 2	3 EFs for crop types
		Organic fertilizers	Tier 2	Tier 2	Same EFs as synthetic
		N-fixing crops	Tier 1	Tier 2	
		Crop residue	Tier 1	Tier 2	
		Plowing org. soil	Tier 2	Tier 2	2EFs for paddy & upland
6.5.3	Indirect N <sub>2</sub> O		Tier 1	Tier 1/2	
6.7	Burning of ag. residues		Tier 1/2	Tier 1/2	

Recent Research Progress for Improving Japanese GHG Inventories of Agricultural Soils

# CONTENTS

- Effects of improved water management on mitigating CH<sub>4</sub> emissions from rice cultivation
- Tie r 3 methodology for estimating CH<sub>4</sub>
  emissions from rice cultivation by the DNDC-Rice model
- National program for collecting updated activity data preparation



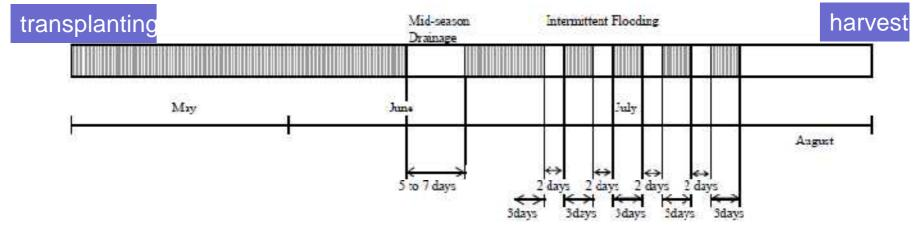
## National Inventory for Japan CH<sub>4</sub> Emissions from Rice Cultivation Emission Factors

Type of soil	No. of data	Straw amendment	Various compost amendment	No- amendment	Proportion of area
		[gCH <sub>4</sub> /m²/year]			%
Andosol	2	8.50	7.59	6.07	11.9
Yellow soil	4	21.4	14.6	11.7	9.4
Lowland soil	21	19.1	15.3	12.2	41.5
Gley soil	6	17.8	13.8	11.0	30.8
Peat soil	2	26.8	20.5	16.4	6.4

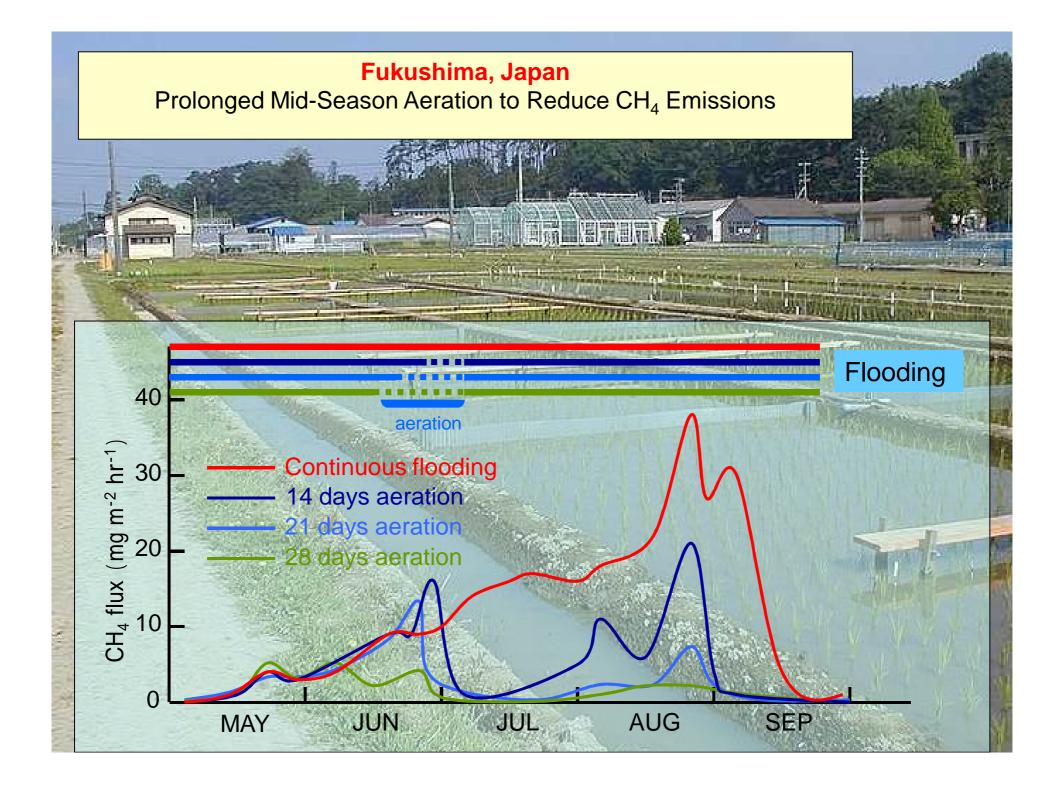
- Based on field monitoring campaign during 1992-1994 at 35 sites over Japan
- Measured by conventional water management with mid-season drainage followed by intermittent flooding

## **Conventional Water Management in Japanese Rice Cultivation**

 Most of Japanese paddy fields are managed by intermittent-irrigation scheme



- in order to give a high yield of rice
- by reducing numbers of ineffectual tillers
- by enhancing root activities



National Campaign to Test the Effects of Elongated Mid-season Aeration on Mitigating CH<sub>4</sub> Emissions from Paddy Fields

**Experiment Sites** Yamagata Shonai, Yamagata Koriyama, **Fukushima** Nagaoka, Niigata Gifu Nagakute, Aichi Gray lowland soil Tokushima Gley soil

Gray upland soil

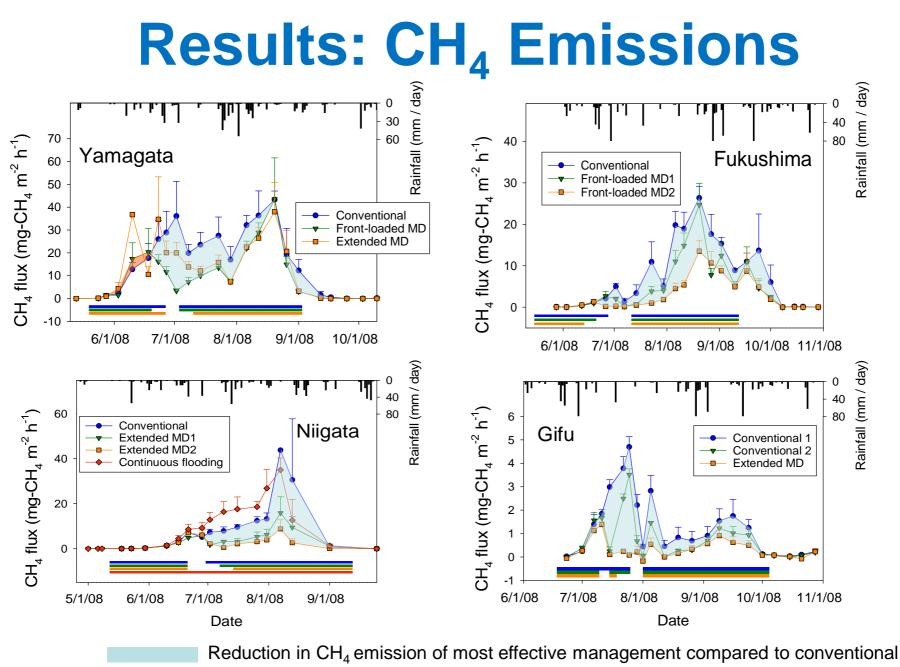
Wet andosol

Kumamoto Kagoshima



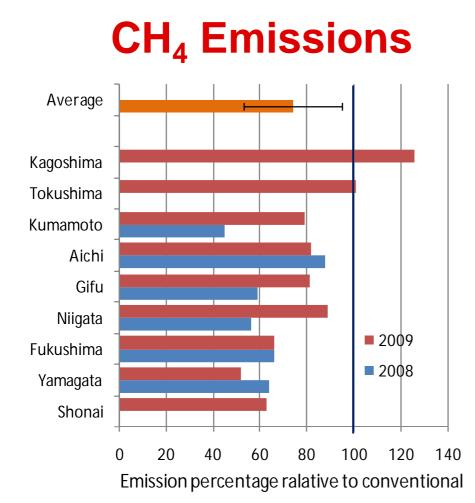




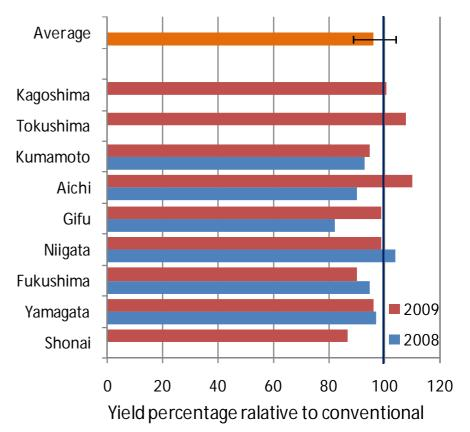


Increase

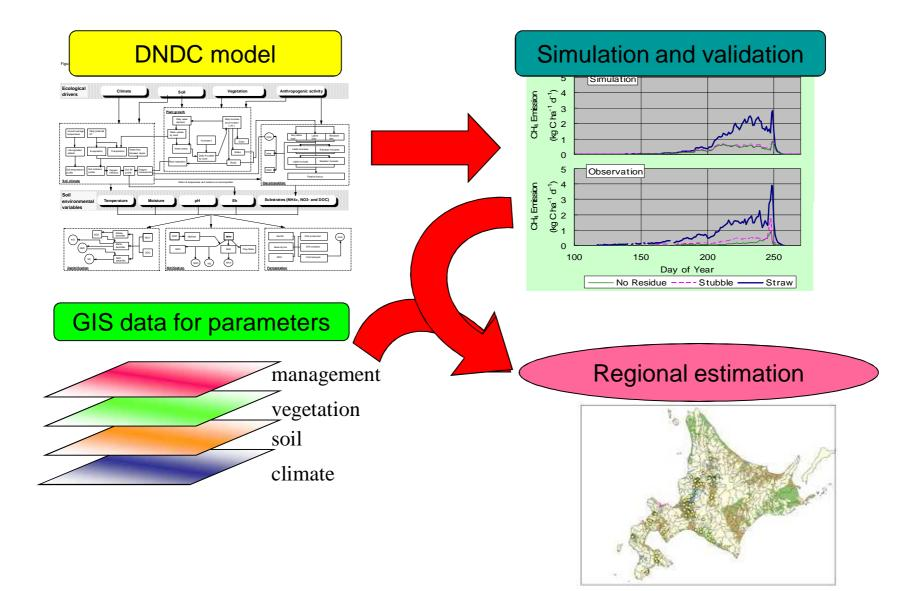
# **Summary of Results**



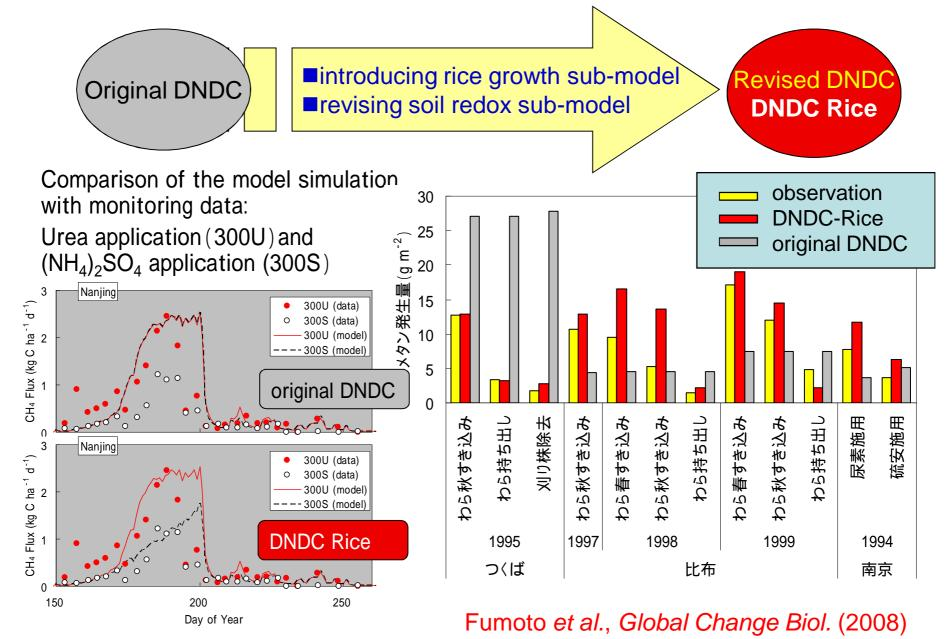
## **Grain yield**



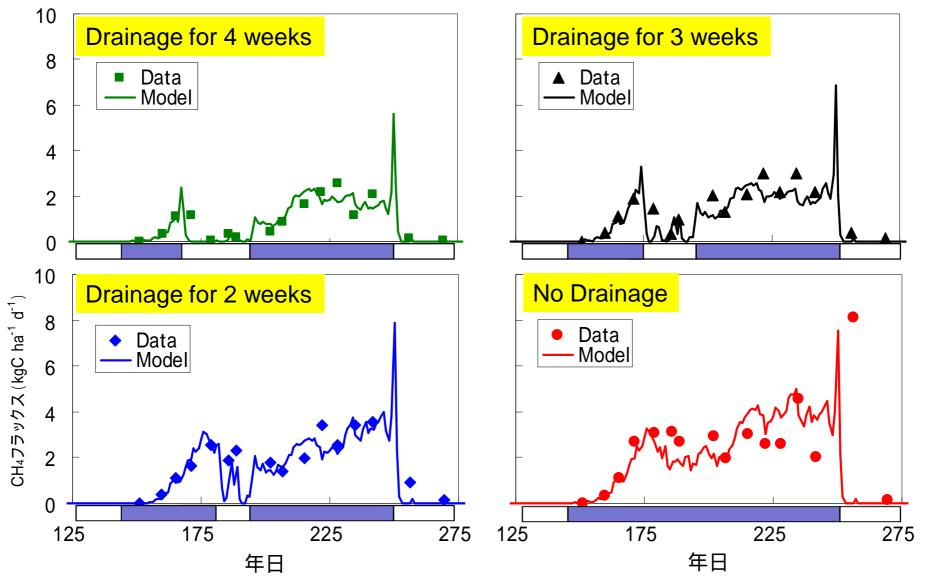
#### Estimation of GHG Emissions by a Process-Based Model



### **DNDC-Rice Model**



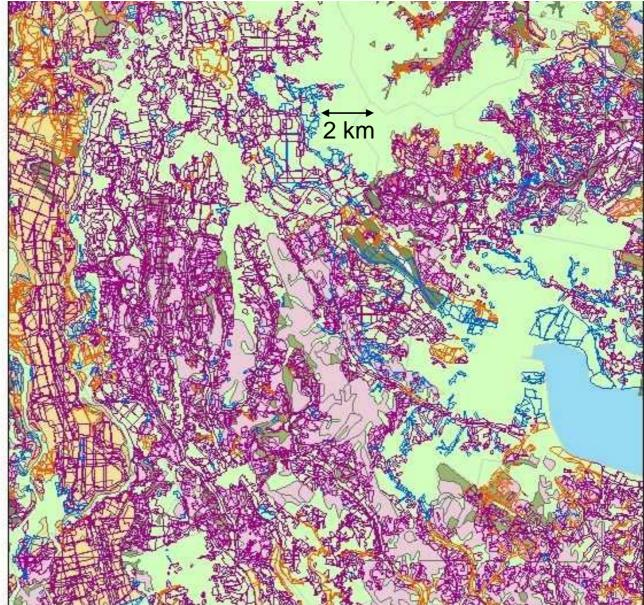
Validation of the DNDC-Rice model with observation data for different length of mid-season drainage at Koriyama, Fukushima in 2005



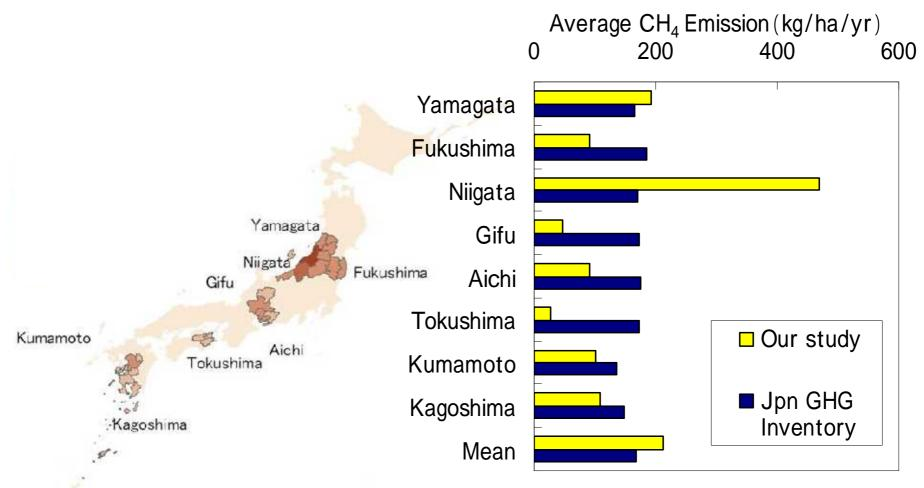
# Polygons of drainage categories



# Combining the databases of soil and drainage on GIS.



# Estimated CH<sub>4</sub> emissions differed from those of the national inventory by the Tier 3 approach.



Average CH<sub>4</sub> fluxes from rice fields of 8 prefectures estimated by DNDC-Rice model and by the National GHG Inventory of Japan (Hayano et al., the MC<sup>2</sup> Conference, Palmerston North, NZ, 18-20 November, 2009).

# National Inventory for Japan Activity data preparation

### National statistics

- MAFF crop statistics
- MAFF statistics of cultivated and planted area
- MAFF vegetable production and shipment statistics
- Yearbook of fertilizer statistics
- etc.

Research and interview

- MAFF basic survey of ground strength: soil type distribution, organic matter management
- Research on nutrient balance of crops in Japan: N content of non-harvest aboveground portion by crop

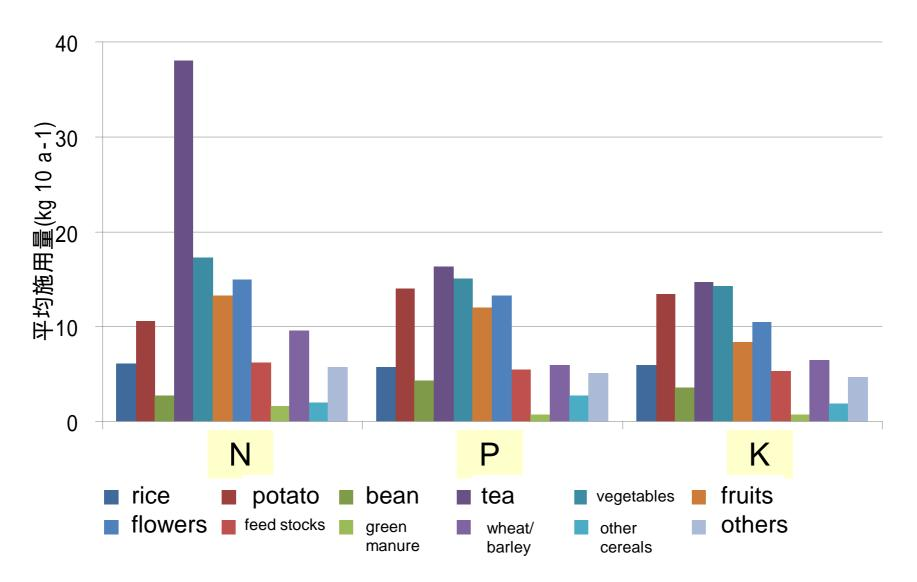
– etc.

Still some default factors and expert judgments

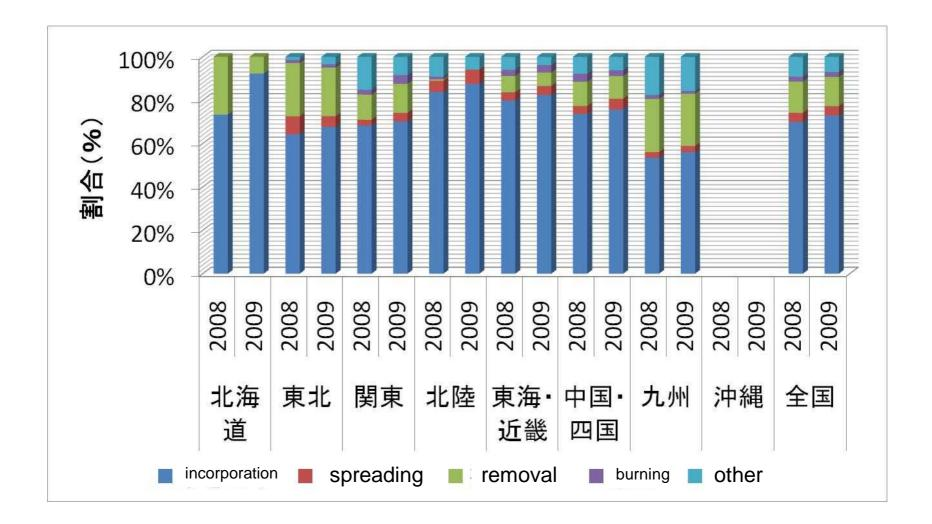
# National Program for Collecting Updated Activity Data Preparation

- Program during FY2008-2012
- Interviewing about 3,200 farmers all over the country, and ca. 90% recovery
- Asking:
  - Land use & crop
  - Chemical & organic fertilizer use
  - Tillage, water, crop residue management
- Comparison with the past data for time series analysis

### **Average Fertilizer Application Rates**



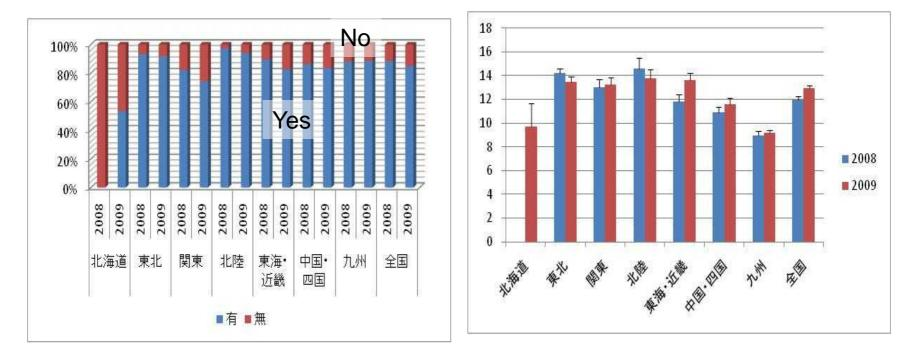
### **Rice straw management in paddy fields**



### Mid-season drainage in paddy fields

Period

#### Yes/No



## National Inventory for Japan Summary for Soil Emissions

### **Present state:**

- Tier 2 for CH<sub>4</sub> from rice
- Tier 2/Tier 1 for N<sub>2</sub>O from soils
- Mostly Tier 1 for residue burning

## Further improvement:

- Tier 3 for CH<sub>4</sub> from rice by the DNDC model
- introducing factors for mitigation, e.g. water management for rice cultivation
- CS-EF for N<sub>2</sub>O from organic amendment and crop residues/legumes
- Improving AD by national program

### Outline of the Global Research Alliance



on Agricultural Greenhouse Gases

http://www.globalresearchalliance.org/home.aspx

- was launched on Dec. 2009 in the COP15.
- is consist of member countries and partners.
- aims at contributing to mitigating agricultural GHG emissions, while enhancing food security.
- is currently in its establishment phase: Member countries will carry out a stock-take of relevant domestic research, technology development and extension efforts.
- set 3 research groups: paddy rice, crop, and livestock.
- also plans 2 cross-cutting groups: soil CN cycles, and inventory.
- Paddy rice group will hold the 1<sup>st</sup> group meeting during 1-3 September, 2010, in Tsukuba, Japan.