

# The Importance of GHG Inventories for Ensuring Emission Reduction through Technology Deployment

Toshihiko KASAI Director General Kyoto Mechanism Promotion Department New Energy and Industrial Technology Development Organization



## **Table of Contents**

- 1. About NEDO
- 2. What is JCM/BOCM?
- 3. Why is JCM/BOCM expected to supplement CDM?
- 4. NEDO's activities under JCM/BOCM scheme
- 5. Examples of Feasibility Studies
- 6. Conclusion

1. About NEDO

# **About NEDO**

New Energy and Industrial Technology Development Organization (NEDO)

Promotes research and development as well as the demonstration of industrial, energy and environmental technologies.

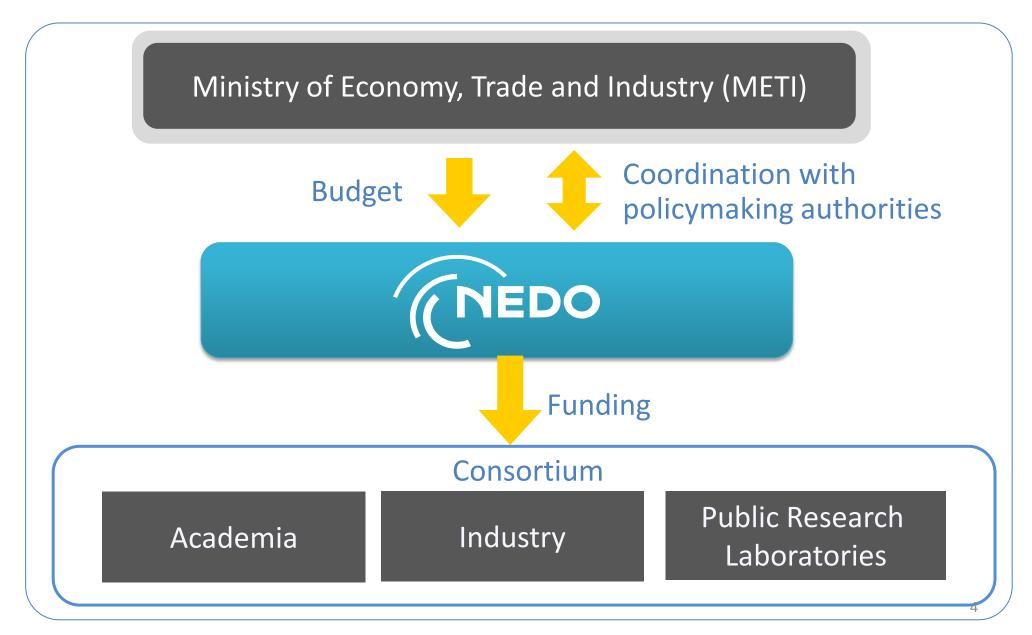
# Mission

- Addressing energy and global environmental issues
- Enhancing Japan's industrial competitiveness



1. About NEDO

## **NEDO's Role**



# **NEDO's Technology Development Activities**

Energy Efficiency and Conservation
Renewable Energy
Storage Batteries
Smart Grids & Smart Community
Robots
High-efficiency Clean Coal
Water Treatment
Electronics
Materials & Nanotechnology
Biotechnology & Medical Technology

**1. About NEDO** 

## Technologies for Countermeasure against Climate Change

### 1. About NEDO

## • Energy Conservation

- Energy management HEMS, BEMS, CEMS
- Energy Storage
- Heat Pump
- Combined heat and power
- New Energy
  - Smart Grid
  - Photovoltaic power generation
  - Wind power generation
  - Energy from Waste
  - Fuel Cell technology (PEFC, SOFC)
  - Solar power generation
  - Ocean energy utilization

- Fuel for Transportation
  - E.V., Hybrid V., Fuel cell V.
  - Secondary battery
  - Gas to liquid (GTL) technology
  - Biomass fuel production
  - Hydrogen production
- Fossil fuel production and clean technology
  - Clean coal technology
  - CO2 capture and storage
  - New coke-making technology
- Non-fluorocarbon technology
  - -Non-fluorocarbon refrigerator
  - -Non-fluorocarbon insulator
  - -Fluorocarbon decomposition

The way to realize a **low carbon society** through technology

Development of low carbon breakthrough technologies

Dissemination of low carbon technologies

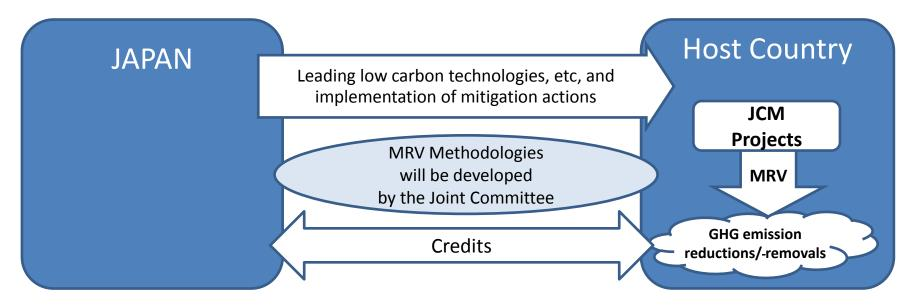
to all over the world



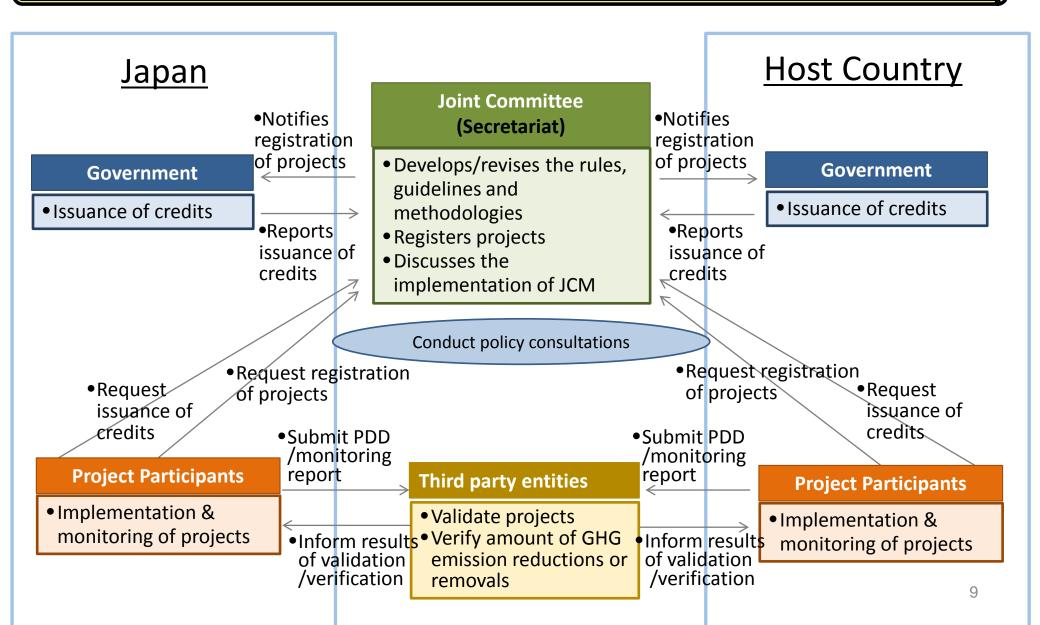
It leads to reduce the emission of GHG worldwide

## Basic Concept of the JCM/BOCM

- Facilitating diffusion of leading low carbon technologies, products, systems, services, and infrastructure as well as implementation of mitigation actions, and contributing to sustainable development of developing countries.
- Appropriately evaluating contributions to GHG emission reductions or removals from Japan in a quantitative manner, by applying measurement, reporting and verification (MRV) methodologies, and use them to achieve Japan's emission reduction target.
- Contributing to the ultimate objective of the UNFCCC by facilitating global actions for GHG emission reductions or removals, complementing the CDM.



## Scheme of the JCM/BOCM



Project Cycle of the JCM and the CDM
--------------------------------------

	JCM	<main actors="" at="" each="" process=""> CDM</main>	
Pr	oject Participant / Each Government Joint Committee	Submission of Proposed Methodology	Project Participant
	Joint Committee	Approval of Proposed Methodology	CDM Executive Board
	Project Participant	Development of PDD	Project Participant
	Third Party Entities	Validation	Designated Operational Entities (DOEs)
	Joint Committee	Registration	CDM Executive Board
	Project Participant	Monitoring	Project Participant
	Third Party Entities	Verification	DOEs
	int Committee decides the amount Each Government issues the credit	Issuance of credits	CDM Executive Board <sub>10</sub>

Can be conducted by the same TPE

Can be conducted simultaneously

**Japanese Government** 

has signed Bilateral Agreement with

**OMongolia** on 8<sup>th</sup> January, 2013.

**OBangladesh** on 19<sup>th</sup> March, 2013.

OEthiopia on 27<sup>th</sup> May, 2013.

OKenya on 12<sup>th</sup> June, 2013.

OMaldives on 29<sup>th</sup> June, 2013

**OVietnam** on 2nd July, 2013

## JCM Methodology

- Key Features of the JCM methodology
  - ➤The JCM methodologies are designed in such a way that project participants can use them easily and verifiers can verify the data easily.
  - In order to reduce monitoring burden, default values are widely used in a conservative manner.
  - Eligibility criteria clearly defined in the methodology can reduce the risks of rejection of the projects proposed by project participants.

Eligibility criteria	• A "check list" will allow easy determination of eligibility of a proposed project under the JCM and applicability of JCM methodologies to the project.
Data (parameter)	<ul> <li>List of parameters will inform project participants of what data is necessary to calculate GHG emission reductions/removals with JCM methodologies.</li> <li>Default values for specific country and sector are provided beforehand.</li> </ul>
Calculation	<ul> <li>Premade spreadsheets will help calculate GHG emission reductions/removals automatically by inputting relevant values for parameters, in accordance with methodologies.</li> </ul>

## Why is JCM/BOCM expected to supplement CDM?(1)

**1** Considering each Country's Circumstances

Each country has it's distinctive natural or social circumstances.

ex. Energy Supply structure.

→JCM/BOCM is more **adjustable** for many countries since JCM/BOCM is governed by the Joint Committee under the bilateral document.

3. Why is JCM/BOCM expected to supplement CDM?

# Why is JCM/BOCM expected to supplement CDM?(2)

② JCM/BOCM *doesn't require* economic additionality

CDM strictly requires "additionality", which makes it difficult to achieve "economic viability".

→Under the CDM regime, a project will NOT be viable WITHOUT revenue from carbon credit issuance.

For countries that are facing (rapid) economic growth, it is necessary for them ;

a) to choose less GHG emission technologies which meet

each projects having economic viability, and

b)to mitigate GHG emission while supporting domestic growth and business activities.

3. Why is JCM/BOCM expected to supplement CDM?

## Why is JCM/BOCM expected to supplement CDM?(3)

**③**Simplification of Procedure in MRV

MRV(Measurement, Report, Verification) of the project is

- often a big burden for Project participants in the host country.
- ex. number of items, collection of various data, difficulty to follow up original monitoring plan...etc
- →Sophisticatedly-simplified but conservative methodologies are developed and adopted under the JCM/BOCM ex. easier accessibility of data, simpler measurement and calculation, effective and efficient monitoring...etc
- →Low carbon growth projects in developing countries may be more viable under JCM/BOCM !

## JCM/BOCM visualizes emission reduction

OEmission reduction of a project is estimated from each country's circumstances

Natural Circumstance

•land (inland/coastal island/desert)

- •natural resources (coal, gas, crude oil, water, biomass, etc.)
- climate(temperature, humidity, tropical/desert, etc.)

•day light hours, wind direction & speed

Social Circumstance

•population, population structure

•fuel composition structure

•energy supply structure

•dissemination of technologies(products, facilities,

infrastructure)

•GHG emission

## The Role and Contributions of GHG Inventory Experts

OEstimation of **present circumstances** and **future prediction** are based on data of GHG inventories

OGHG inventories contribute to:

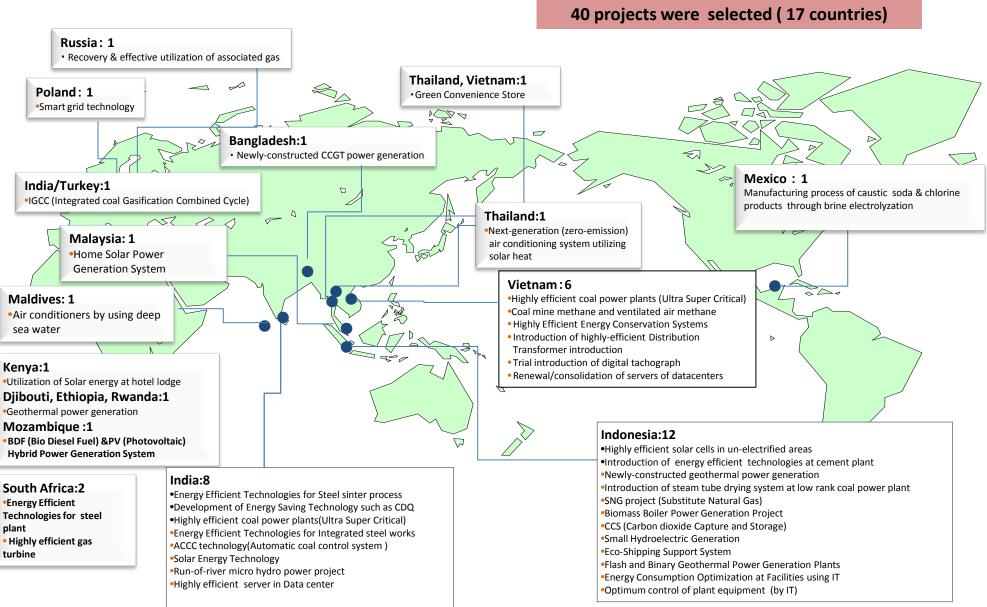
➢ set energy efficiency standard of products(ie. labeling, eco mark, top runner standard, etc.)

➢ set measures and plans to disseminate low carbon technologies

provide "transparent", "consistent", "comparable", "accurate" and "complete" data, which is essential in constructing sophisticatedly-simplified MRV methodologies.

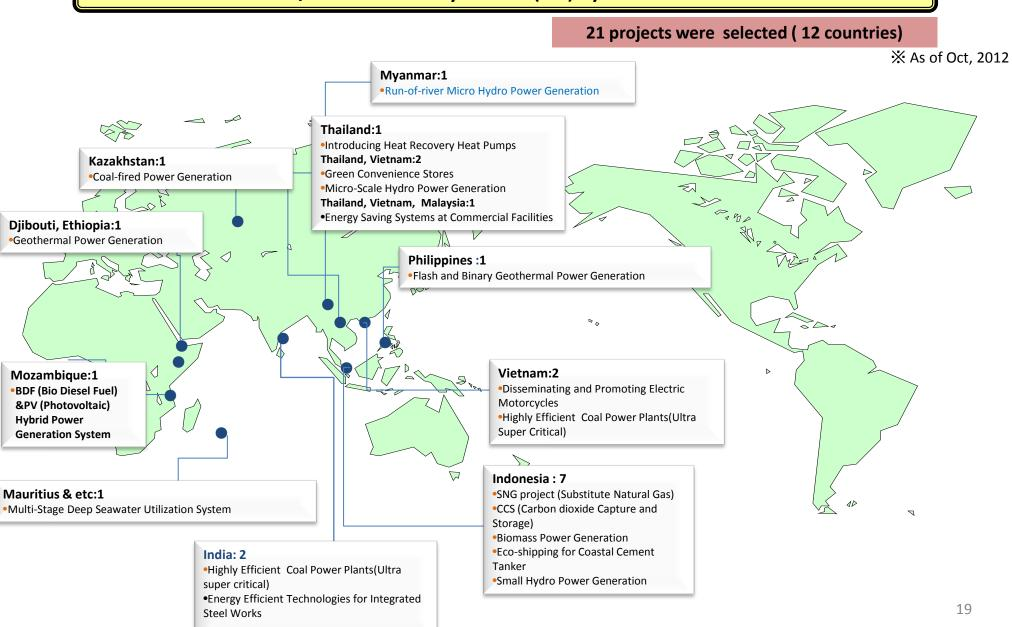
### 4. NEDO's activities under JCM/BOCM scheme

### JCM/BOCM Feasibility Studies (FSs) by NEDO in FY2011



### 4. NEDO's activities under JCM/BOCM scheme

## JCM/BOCM Feasibility Studies (FSs) by NEDO in FY2012



Through these Studies, NEDO developed various types of MRV methodologies to use under JCM/BOCM.

OFrom 2013, NEDO starts MRV Applicability Verification Surveys and JCM Demonstration and Verification Projects to support JCM/BOCM .

## **MRV Applicability Verification Surveys**

Applying MRV methodology to a plant/ facility which will start (commercial) running under the JCM/BOCM, emission reduction of the plants or facility is verified and MRV methodology is verified.

## JCM Demo and Verification Projects

Installing and operating a plant/facility in host country, applying MRV methodology to use JCM/BOCM procedure, emission reduction of the plants or facility is verified

## Example No.1: Country: Island countries Sector: Ocean energy

## Technology outline

#### What is deep seawater

Deep sea water is seawater deeper than the compensation depth (approx. 200m in general) where respiration and photosynthesis are balanced. The seawater is cooled and starts down-slope flow at northern Atlantic and moves to Indian ocean. So the seawater temperature below 1,000m is stable at about 5 degree.

The deep seawater has features, such as "Stable low temperature", "Cleanliness", "Rich nutrients" and "Sustainability".

#### Multi-stage deep seawater utilization system

The system creates chilled water for air conditioning effectively using of deep seawater features and contributes to GHG emission reduction. Also deep seawater supplies for several Industries, and local water safety and industry promotion are achieved

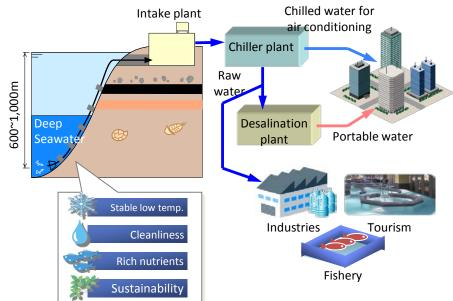
#### Features of the system

- 1. Air conditioning without chillers. Use only 5 degree deep seawater to create chilled water.
- 2. Achieve 82%\* of GHG emission for air conditioning Chilled water supply for 24hrs operated airport at tropical island. \*Compared with conventional system
- 3. Local industry promotion

The deep seawater after chilled water creation is used as desalination raw water and so on.

4. Establish deep seawater business model

The deep seawater business model contributes energy saving at tropical island countries.



### Multi-stage deep seawater utilization system

## Example No. 2 Country : Mozambique Sector : Biomass & Solar Power

#### Summary of Introduced Technology

The system/composition to be installed in the project is designed based on Japanese cutting-edge technologies. The latest technology is employed for the hybrid control system, which will maximize the utilization of solar power, rich in Mozambique.

In addition, the whole system is designed to match the requirements in **electrification of remote villages** in Mozambique where road network is under development. There is no need for transport the fuel for DG, as it can produce **fuel oil on sites from Jatropah** procured near the sites. Furthermore, all the major components are mounted in 20ft. containers, which enables easy transportation and installation in remote areas.

### < System composition ( 50kw unit ) >

#### ① Fuel production + Biodiesel power generator

Consists of oil expeller, degumming processes. Capable of produce 12.5L/h fuel oil from 50 kg/h Jatropha seeds.

The minimum unit of DG capacity is 50kw.

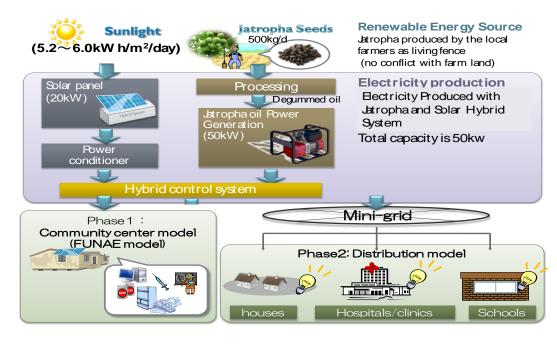
#### **②** Solar power generation

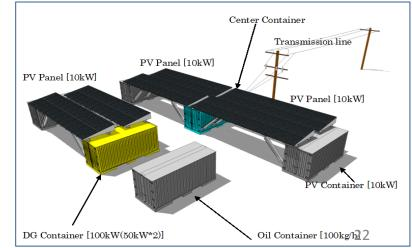
20kw output capacity, consists of 2 units of 10kW PV array

### **③ Hybrid control system**

Employ power conditioner that can remotely controllable, which enables maximum output of solar power generation

### Hybrid Power Generation System (PV and Jatropha Oil-fired diesel generator)





## Example No. 3 Country : Thailand, Vietnam Sector : Energy Conservation

## Green Convenience Stores with High-Efficiency Equipment

## Lightings



Lit at a high-frequency combined with the inverter ballast, reducing power consumption (about 27%).

- Improve efficiency [lm/w] (140% higher than the conventional products)
- Can be turned on instantly because the electrodes require less pre-heating hours.
- Flickering can be mitigated by raising the lighting frequency.
- Little noise is emitted from the apparatus.

## Air conditioners





## **Refrigerated showcases**



operation consumption
The operation
The ope

Both indoor and outdoor units are operated in energy-saving mode by the adoption of inverters and optimal control, reducing power consumption (about 46%).

• Power consumption can be reduced also by the weekly schedule control.

Operated in the energy-saving mode by the adoption of the LED lighting, inverters and low-pressure shift control, and high-precision linkage operation of the refrigerator and showcase, reducing power consumption (about 27%).

- The operation with rare switching on/off and little change in temperature reduce power consumption.
- The refrigerator unit adjusts its performance based on the signals received from the showcase unit, attaining the operation intended for at a constant temperature.

## Conclusion

OLow carbon technologies will contribute not only to energy security and/or huge potentials to reduce GHGs but also to development and growth.

OConsidering each country's circumstances, JCM/BOCM is an effective approach to disseminate low carbon technologies.

OGHG inventory experts are crucial in structuring MRVs that suite each countries' characteristics, which is an important factor in facilitating and introducing **low carbon technologies**.

NEDO would like to co-operate with each country's GHG inventory experts.

CONTACT POINT

NEDO Kyoto Mechanisms Promotion Department JCM/BOCM Group

Director Masanori KOBAYASHI kobayashimsn@nedo.go.jp

> Natsumi TANIMURA tanimurantm@nedo.go.jp

> > Thank you !