

What's the Next Step ? For Joint Credit Mechanism (JCM) Emission Reduction Through MRV Methodology

Genichiro Sawamura

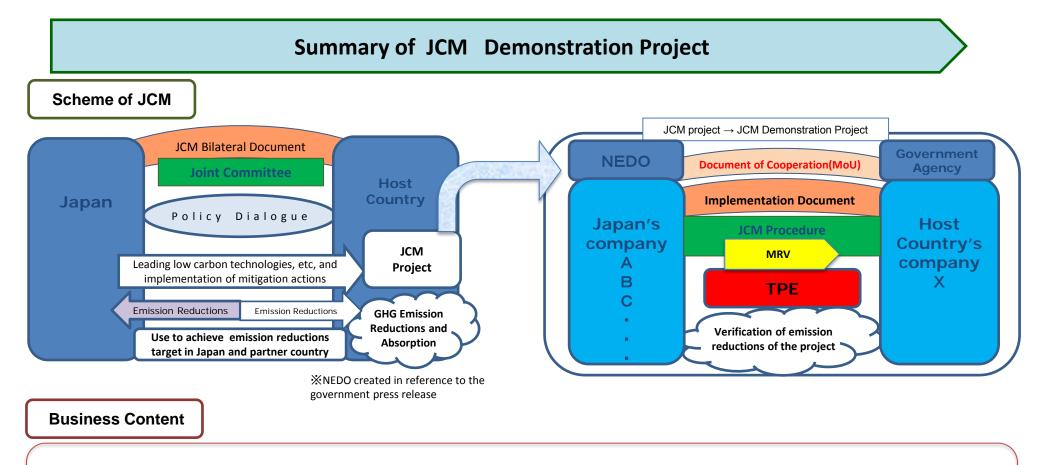
Deputy Director Kyoto Mechanism Promotion Department New Energy and Industrial Technology Development Organization

Technologies for Countermeasure against Climate Change



- Energy Conservation
 - Energy management HEMS, BEMS, CEMS
 - Energy Storage
 - Heat Pump
 - Combined heat and power
- New Energy
 - Smart Grid
 - Photovoltaic power generation
 - Wind power generation
 - Energy from Waste
 - Fuel Cell technology (PEFC, SOFC)
 - Solar power generation
 - Ocean energy utilization

- Fuel for Transportation
 - E.V., Hybrid V., Fuel cell V.
 - Secondary battery
 - Gas to liquid (GTL) technology
 - Biomass fuel production
 - Hydrogen production
- Fossil fuel production and clean technology
 - Clean coal technology
 - CO2 capture and storage
 - New coke-making technology
- Non-fluorocarbon technology
 - -Non-fluorocarbon refrigerator
 - -Non-fluorocarbon insulator
 - -Fluorocarbon decomposition



- In countries where bilateral agreement relating to JCM has been made, in this system under GHG reduction technology implementation project (JCM project) the participating countries are: Mongolia, Bangladesh, Ethiopia, Kenya, Maldives, Vietnam, Laos, Indonesia, Costa Rica, Palau, Cambodia and Mexico (25 July 2014).
- MRV methodologies are being used in JCM Demonstration projects where low carbon technologies are being demonstrated. With the screening procedure under the JCM Joint Committee, JCM Demonstration Project aims to acquire validation from Third Party Entities regarding the accurate amount of emission reduction.

Screening Criteria

Make a comprehensive evaluation based on the following screening criteria:

8. Politically and strategically of great importance 1. Matches qualification requirement in strengthening ties between JCM countries 9. Cooperation framework such as Project 2. Consistent with the purposes of the Implementation structure with local project counterpart is well organized 10. Ideas effective in enhancing the project results 3. Submission of reference materials/ and methods to disseminate the relevant application forms technology can be seen 4. Project implementation resulting high 11. Implementation of application required for the proposal and implementation schedule must emission reduction and strong dissemination strategy be appropriate 5. Effectiveness of the methodology needs 12. Expenses for project must be appropriate to be confirmed Intended to contribute to the promotion 6. 13. Knowledge in related fields or experience in of a wide range of low-carbon equivalent project in the past technology and products 7. Usage of Japanese technology, Know-how and products itself

Secretary progress of the Joint Committee Partner Countries

Countries		Mongolia	Bangladesh	Ethiopia	Kenya	Maldives	Vietnam	Laos	Indonesia	Costa Rica	Palau	Cambodia	Mexico	
		Bilateral Documents	2013/1/8	2013/3/19	2013/5/27	2013/6/12	2013/6/29	2013/7/2	2013/8/7	2013/8/26	2013/12/9	2014/1/13	2014/4/11	2014/7/25
Committee 2 ⁿ		1 st Joint Committee	2013/4/11	2013/7/29	2013/8/19 -20	2013/8/23	2014/3/20	2013/9/18		2013/10/16 -17		2014/5/12		
		2 nd Joint Committee	2014/2/20	2014/1/14				2014/2/17		2014/5/19 -20				
G	General	Rules of Implementati on	0	0	0	0	0	0		0		0		
		Glossary of Terms	0	0	0	0	0	0		0		0		
	Project	Project Cycle Procedure	0	Scheduled for adoption	0	0	0	0		0		0		
Guidelines	Cycle	Guidelines for Developing Proposed Methodology	0	0	0	0	0	0		0		0		
		Guidelines for DEVELOPING Project Design Document and Monitoring Report	0	0	0	0	0	0		0		0		
	Third Party Entities	Guidelines for Designation as a Third- Party Entity	ο	ο	ο	0	ο	0		0		0		
		Guidelines for Validation and Verification	0	Scheduled for adoption	0	0	0	ο		ο		0		
	Joint Committee	Rules of Procedures for the Joint Committee	0	ο	ο	0	ο	0		ο		ο		
Adopted/ Approved	Methodologi es	Proposed number	1	0	0	0	0	0	0	2	0	0	0	0
		Approved number	1	0	0	0	0	0	0	1	0	0	0	0
	Nominated TPE	Specified number	10	0	5	0	0	0	0	0	0	0	0	0

Source from New Mechanisms Information Platform , listed by NEDO www.mmechanisms.org/index.html)

"Key concepts" In the proposed methodology development guidelines

Countries	The concept of reference emissions	Treatment of net emission reduction
Mongolia	The reference emissions are calculated to be below business-as-usual (BaU) emissions which represent plausible emissions in providing the same outputs or service level of the proposed JCM project in Mongolia.	-
Bangladesh	The reference emissions are calculated to be below business-as-usual (BaU) emissions which represent plausible emissions in providing the same outputs or service level of the proposed BOCM project in the People's Republic of Bangladesh as decided by the Joint Committee.	-
Ethiopia	The reference emissions are calculated to be below business-as-usual (BaU) emissions which represent plausible emissions in providing the same outputs or service level of the proposed JCM project in the Federal Democratic Republic of Ethiopia.	-
Kenya	The reference emissions are calculated to be below business-as-usual (BaU) emissions which represent plausible emissions in providing the same outputs or service level of the proposed JCM project in the Republic of Kenya.	-
Maldives	The reference emissions are calculated to be below business-as-usual (BaU) emissions which represent plausible emissions in providing the same outputs or service level of the proposed JCM project in the Republic of Maldives.	-
Vietnam	The reference emissions are calculated to be below business-as-usual (BaU) emissions which represent plausible emissions in providing the same outputs or service level of the proposed JCM project in the Socialist Republic of Viet Nam.	-
Laos	Pending	-
Indonesia	The reference emissions are calculated to be below business-as-usual (BaU) emissions, either by discounting BaU emissions or by other methods determined in the methodologies to be approved by the Joint Committee.	The net emission reductions from JCM projects are accounted as Indonesian domestic emission reductions.
Costa Rica	Pending	-
Palau	The reference emissions are calculated to be below business-as-usual (BaU) emissions which represent plausible emissions in providing the same outputs or service level of the proposed JCM project in the Republic of Palau.	-
Cambodia	Pending	
Mexico	Pending	-

Emission reduction for JCM Projects

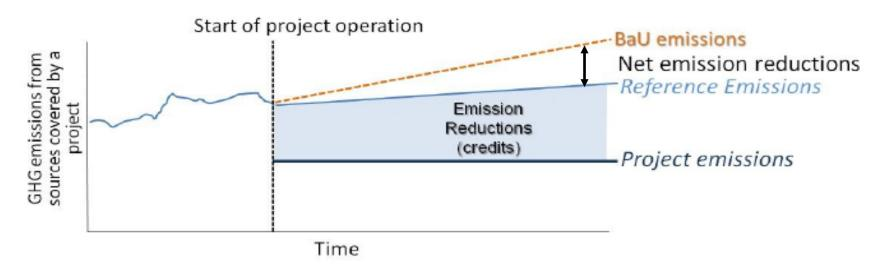


Figure: Indicative diagram of the relationship between the BaU emissions, reference emissions and project emissions

* from Indonesian JCM " methodology development guidelines"

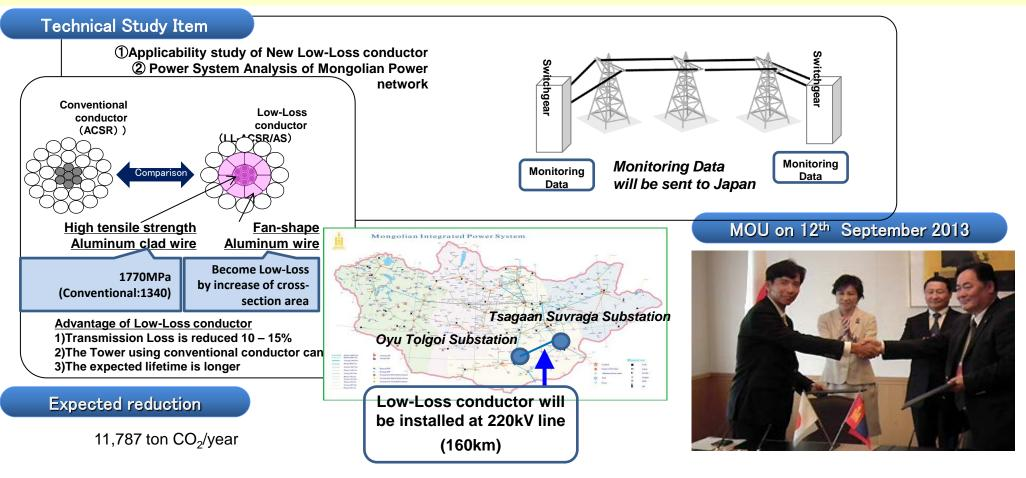
NEDO Program For Dissemination and Promotion of Global Warming Countermeasure Technology Program

"High Efficiency and Low Loss Power Transmission and Distribution System in Mongolia"

NEDO

Summary

Ensuring stable supply and promoting efficient use of power supply is one of the key challenges Mongolia is facing today. Introducing Japanese technology to construct energy saving transmission and distribution system will provide a solution in undertaking this issue and ultimately contribute to the prevention of global warming using Joint Crediting Mechanism(JCM).



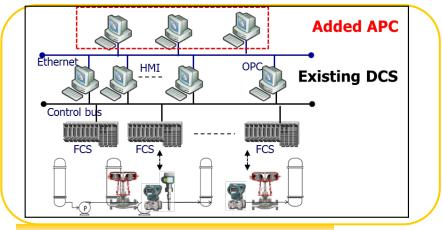
JCM demonstration project "Energy saving by optimum operation at oil refinery"

Summary

- Multivariable model predictive control is a kind of advanced optimization control in the oil refinery plant, to realize the automatic operation control at the optimum area, Add-on to the DCS is a remote operation control device and energy efficiency of manufacturing facilities optimization and control.

 Introduce Advanced Process Control (APC) system proved at Japan and global oil majors, customize to meet local environment, then verify effective and sustainable CO2 emission reduction by fossil fuel reduction.

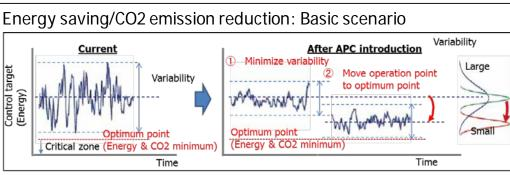
Country	Indonesia		
Contract company	Yokogawa Electric Corporation		
Site Location	PT. Pertamina, Balikpapan Refinery (Kalimantan)		
counterpart	Ministry of Energy and Mineral Resources		
Expected Fuel reduction	47 TJ/ year reduction		
Expected CO ₂ reduction	3,400t-CO2/year reduction (quantity of limited part of the plant facilities)		
Total project cost (borne by NEDO)	million yen(million yen)		



Summary of Introduced Technology

- ① Elemental technology (Advanced Control System) introduction,A system to be added and linked to Distribution Control System (DCS)
- 2 Includes process model to simulate multi-variable process behavior to be able to operate the process at optimum minimum energy and CO2 emission
- ③ No process modification is required when the system is introduces
- (4) To be added during the process operation
- (5) High return on investment (Most of energy and CO2 emission reduction effective Japanese oil refineries have already introduced.)

Project overview



Process with large operation variability will be changes by APC.

- 1. To minimize the variability
- 2. Then movable the operation point to optimum point (minimum energy and CO2 emission)

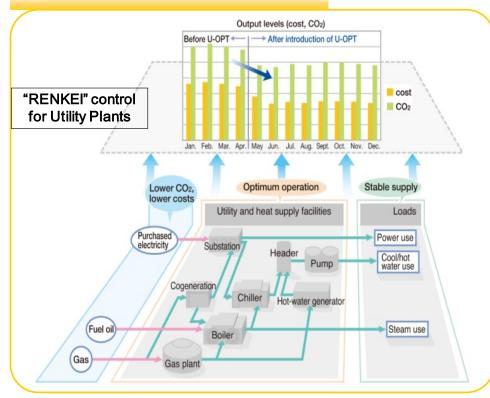
JCM demonstration project "Operation Optimization in Utility Facility ("RENKEI" Control)

Summary

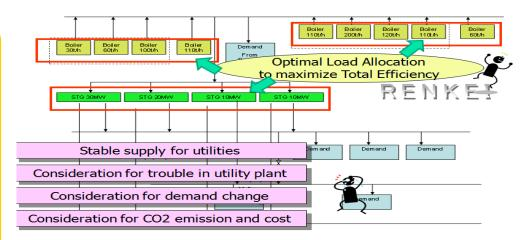
- Utility Facility Operation Optimization Technology is a "RENKEI" control, which is Japanese leading-edge technology. By using optimization technology, the system determines the optimum selection and the optimum load allocation for utility equipment.

– Such as boilers, steam turbines, and chillers used in utility facilities, in order to minimize CO_2 emissions. Without any change of utility facility hardware, this technology will realize a great amount of CO_2 reduction.

Summary of Introduced Technology



Country	Indonesia		
Contract company	Azbil Corporation		
Site Location	PT. Pertamina Cilacap Refinery (Central Jawa)		
counterpart	Ministry of Energy and Mineral Resources		
Expected Fuel reduction	800 TJ/year reduction		
Expected CO ₂ reduction	55,000t-CO ₂ /year reduction		
Total project cost	million yen		



Details for process

- ① Create a PDD, certified by DOE
- 2 Development of power facilities-linkage system
- 3 Connect to Pertaminas' existing power control system
- (4) Baseline calculation for this project, develop CO_2 reduction program
- (5) Dissemination activities (Training for Energy saving diagnosis for improvement of utility operation)

JCM Demonstration Project

"Low Carbon Hotel-a New Energy Management System for Vietnam (V-BEMS)"

Proposed by Hibiya Engineering, Ltd. and Mitsubishi UFJ Morgan Stanley Securities Co., Ltd

About 12 percent (605 tons of CO2 per year) in the model project

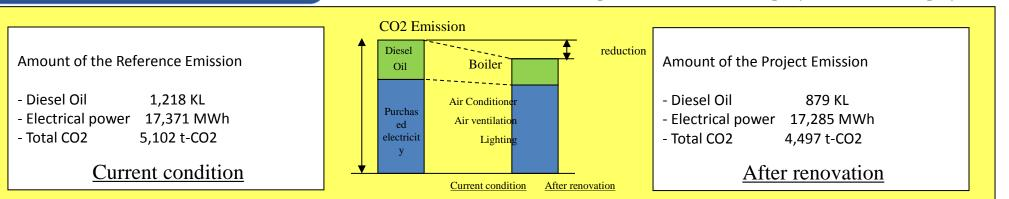
The Project aims to achieve large-scale GHG emissions reduction by demonstrating and disseminating Japan's state-of-the-art energy saving technology in commercial buildings in Vietnam where energy consumption is expected to increase continuously reflecting economic growth in the country.

Summary

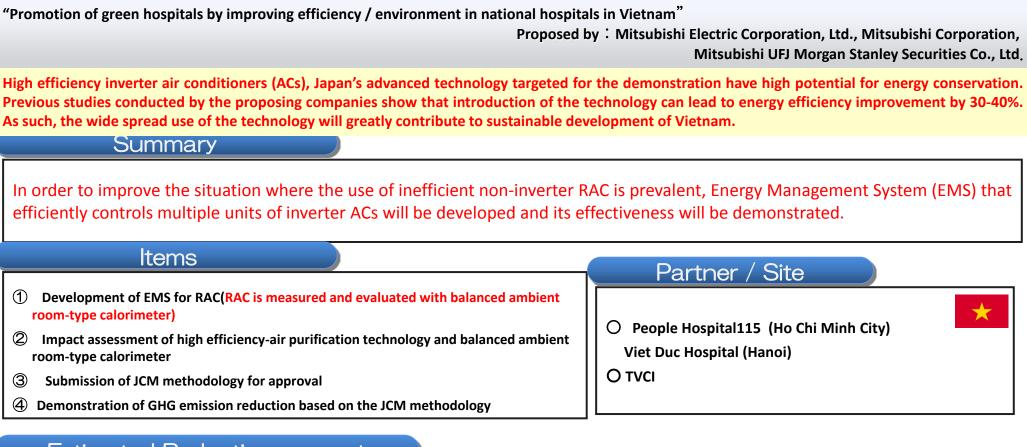
The Project will develop a new energy saving product for wide spread use in Vietnam by integrating highly-proven Japanese existing technology while demonstrating energy saving effect.

Items		Project Site	
 Development and verification of BEMS f Development and verification of lighting buildings in Vietnam Development and verification of the bes supplying system 	control system for	- Renaissance Riverside Hotel Saigon - Hotel Nikko Hanoi	

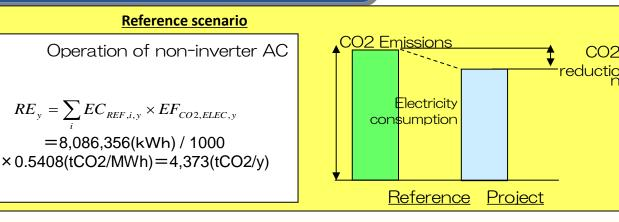
Estimated Reduction amount







Estimated Reduction amount



Reduction amount ; 1,749tCO2/y

Emission reductions by project

Operation of high efficiency inverter AC

$$PE_{y} = \sum_{i} EC_{PJ,i,y} \times EF_{CO2,ELEC,y}$$

CO2

=4,851,813(kWh) / 1000 $\times 0.5408(tCO2/MWh) = 2,624(tCO2/y)$

Summary of Introduced Technology

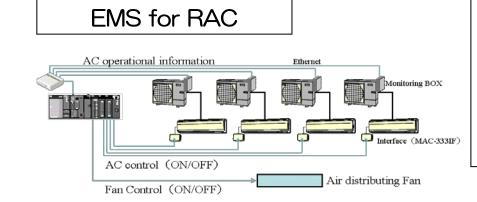




High efficiency operation enabled by DC inverter compressor using joint wrap motor uniquely developed by Mitsubishi Electric
Long-lasting cleaning/energy saving performance by "EASY CLEAN" function

that enables cleaning of indoor unit fan.

•Air quality is improved by anti-allergy filter utilizing anti-bacterial enzymes.

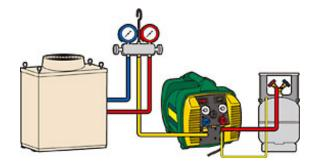


In the multiple AC system commonly used in Japan, each indoor unit is optimally controlled according to its operation conditions. However, in most hospitals in Vietnam where individual RACs are still used, EMS is yet to be introduced. By collecting data on operation condition (frequency, current, piping temperature, air speed, etc.), performance is assessed and optimal operation control of each unit is realized.

Energy recovery ventilation fan

Japanese company's leading technology will improve hospital environment and energy efficiency by minimizing heat loss.

Collect CFC12,HCFC22 etc from each Air-conditioner





Source: Asada Corporation

Estimated emissions of CFCs & HCFCs in Japan (2006)

Estimated emissions in Japan in the fiscal year 2006

	Emissions (t) submitted by operators	Potential emissions (t) estimated by government	Total (t)	Emissions in million t- CO ₂ eq.	
CFCs	39	1,490	1,529	12.64	
HCFCs	2,088	15,262	17,350	22.25	
HFCs				11.60	
Total				46.49	

Note) CFCs and HCFCs are estimated based on the law of PRTR(Pollutant Release and Transfer Register), and HFCs are estimated based on the inventory methodology under the UNFCCC.

Estimated amount of recovery and destruction in the fiscal year 2006

	Refrigerants for commercial-use (t)	Refrigerants for home-use and automobile (t)	Total (t)	Emissions in million t-CO ₂ eq.
CFCs	348	476	824	8.84
HCFCs	1,987	1,035	3,022	5.47
HFCs	206	634	840	1.32
Total	2,961	1,724	4,685	15.62

Estimated amount of recovery and destruction in the fiscal year 2013

	Refrigerants for commercial-use (t)	Refrigerants for home-use and automobile (t)	Total (t)	Emissions in million t-CO ₂ eq.	estimate GWP
CFCs	165	16	181	1.973	10900
HCFCs	2,363	0	2,363	4.277	1810
HFCs	1,153	787	1,940	2.774	1430
Total	3,681	803	4,484	9.024	



Even in Japan, emissions of CFCs and HCFCs are still larger than those of HFCs. (based from METI News Release 18 July 2014) Thus, it is a critical problem that we only focus on emissions of HFCs under the Kyoto protocol but take no notice of emissions of CFCs and HCFCs under any protocols.

Methodology for Mongolia's Project

Reference emissions are calculated by the following equation.

$$RE_{y} = \sum_{L} \left(LOSS_{RF,L,y} \times EF_{Grid,y} \right) \qquad LOSS_{RF,L,y} = LOSS_{PJ,L,y} \times \frac{Rdc_{RF,L}}{Rdc_{PJ,L}}$$

Project emissions are calculated by multiplying transmission loss in the project (LOSS_{PJ,L}) by the CO₂ emission factor of the grid (EF_{Grid,y}).

$$PE_{y} = \sum_{L} \left(LOSS_{PJ,L,y} \times EF_{Grid,y} \right)$$

$$LOSS_{PJ,L,y} = E_{L,send,y} - E_{L,receive,y}$$

Emission reductions are calculated by the following equation

$$ER_{y} = RE_{y} - PE_{y}$$

Methodology for Vietnam's Project

Reference emissions are calculated by the following equation.

$$RE_{y} = \sum_{i} EC_{REF,i,y} \times EF_{CO2,ELEC,y} \qquad EC_{REF,i,y} = EC_{PJ,i,y} \times \left(\frac{\eta_{PJ,i}}{\eta_{REF}}\right) \qquad \text{Calculation of power consumption by the non-inverter air conditioner}$$

 $\label{eq:project} Project\ emissions\ are\ calculated\ by\ numbers\ of\ inverter-air\ conditioners\ total\ power\ consumption\ and\ sample\ of\ inverter-air\ conditioners\ named\ i\ 's\ total\ power\ consumption\ to\ get\ the\ CO_2\ emission\ .$

$$PE_{y} = \sum_{i} EC_{PJ,i,y} \times EF_{CO2,ELEC,y} \qquad PE_{y} = \sum_{i} EC_{PJ,i,y} \times EF_{CO2,ELEC,y} \qquad EC_{PJ,i,y} = n_{PJ,i,y} \times \left(\frac{n_{PSG,i,y}}{n_{PSG,i,total}}\right) \times \left(\mu_{EC,PSG,i,y} - \frac{\sigma_{EC,PSG,i,y}}{\sqrt{n_{PSG,i,y}}}\right) = n_{PJ,i,y} \times \left(\frac{n_{PSG,i,y}}{n_{PSG,i,total}}\right) \times \left(\frac{n_{PSG,i,y}}{\sqrt{n_{PSG,i,y}}}\right) \times \left$$

Emission reductions are calculated by the following equation

Why is JCM expected to supplement CDM?

JCM *doesn't require* economic additionality.

CDM strictly requires "additionality", which makes it difficult to achieve "economic viability".

→Under the CDM regime, a project will NOT be viable WITHOUT revenue from carbon credit issuance.

For countries that are facing (rapid) economic growth, it is necessary for them ;

a) to choose less GHG emission technologies which meet

each projects having economic viability, and

b)to mitigate GHG emission while supporting domestic growth and business activities.

Why is JCM expected to supplement CDM?

Simplification of Procedure in MRV

- MRV(Measurement, Report, Verification) of the project is often a big burden for Project participants in the host
 - country .
- ex. number of items, collection of various data, difficulty to follow up original monitoring plan...etc
- →Sophisticatedly-simplified but conservative methodologies are developed and adopted under the JCM ex. easier accessibility of data, simpler measurement and calculation, effective and efficient monitoring...etc
- →Low carbon growth projects in developing countries may be more viable under JCM !

NEDO would like to co-operate with each country's GHG inventory offices.

Contact Point

NEDO Kyoto Mechanisms Promotion Department JCM Group

Director Masanori KOBAYASHI <u>kobayashimsn@nedo.go.jp</u> Deputy Genichiro SAWAMURA Director <u>sawamuragni@nedo.go.jp</u> Natsumi TANIMURA <u>tanimurantm@nedo.go.jp</u>

Thank you !