
# F gas Emission Trends in the Republic of Korea


12th July 2017





# Source of F gas Emissions







(Source: SK Hynix inc., LG Display Co., Ltd.)

- Refrigerants
- Semiconductor Manufacturing Process
- Display Manufacturing Process
- Electrical Equipment



# Overview of the F gas Inventories

- Criteria Guideline
  - UNFCCC Reporting Guidelines on annual inventories (FCCC/SBSTA/2006/9)

- F gases Covered
  - HFCs, PFCs, SF<sub>6</sub>

- GWP values Applied
  - IPCC Second Assessment Report (1995)



# Overview of the F gas Inventories

## Years Covered

 Base year and all years until two years prior the year of the relevant report

• HFCs, SF<sub>6</sub>: 1990~2014


• PFCs : 1992~2014

#### Sectors Covered

- Industrial Processes
  - (2C) Metal Production
  - (2E) Production of Halocarbons and SF<sub>6</sub>
  - (2F) Consumption of Halocarbons and SF<sub>6</sub>




< 2016 NIR >



# F gas Inventory Methodology

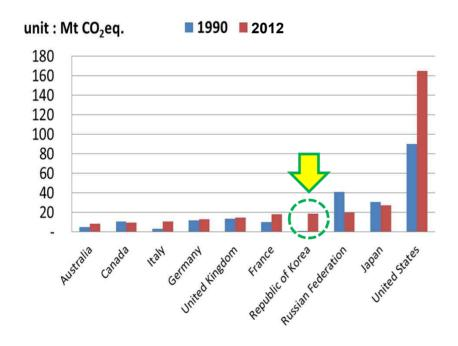
- 1996 IPCC GL : General categories (2C,2E,2F)
  - Method : Tier 1
  - Emission factor : IPCC default, Plant specific
  - Activity data : Association's data, TMS and ETS data
- 2006 IPCC GL: Semiconductor and Display Manufacture (2F7),
  Electrical Equipment (2F8)
  - Method: Tier 2 and Tier 3 for 2F7, Tier 1 for 2F8
  - Emission factor : IPCC default, Plant specific
  - Activity data : Association's data, TMS and ETS data
    - \* TMS: Greenhouse Gas and Energy Target Management System
    - \* ETS: Emission Trading Scheme

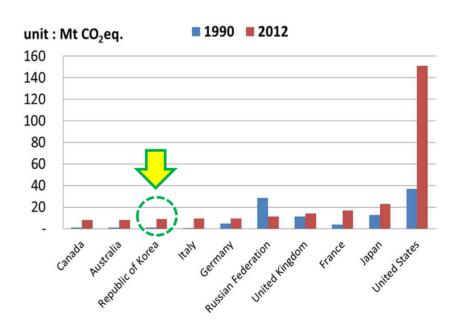


# F gas Emission Rankings

< Sum of HFCs, PFCs, SF<sub>6</sub> >

< HFCs >

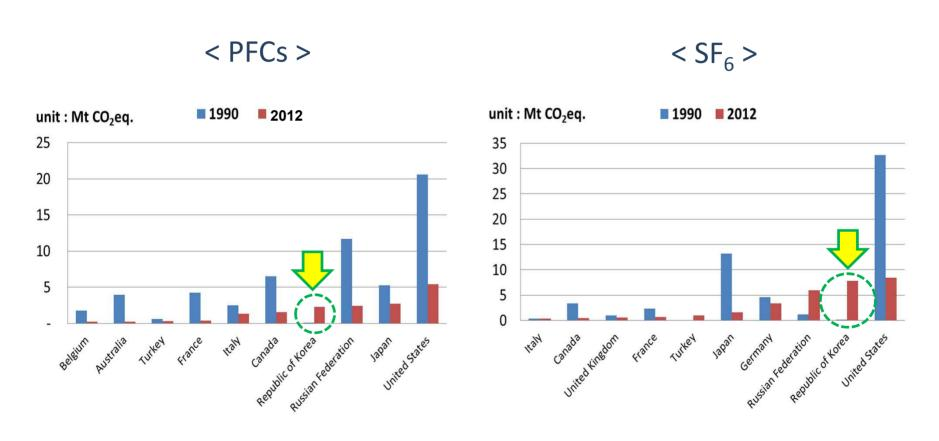




(UNFCCC Annex I parties' F gas emissions data)



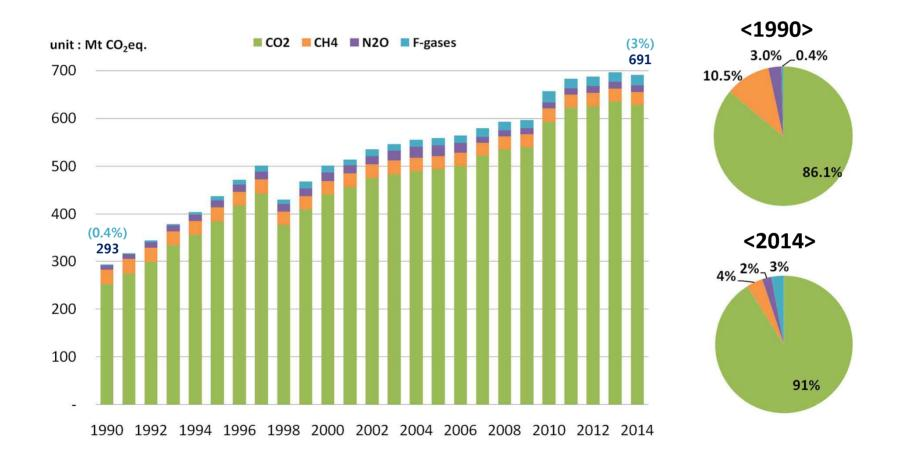
# F gas Emission Rankings



(UNFCCC Annex I parties' F gas emissions data)

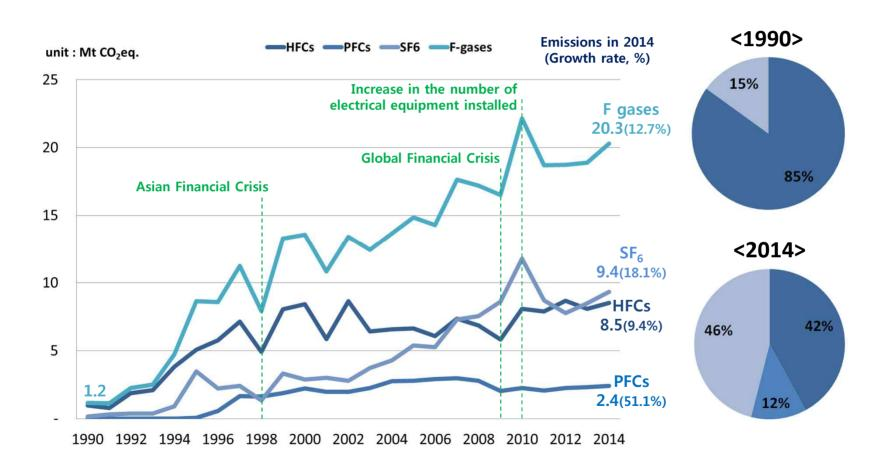


# **Total Emission Trends by Gas**



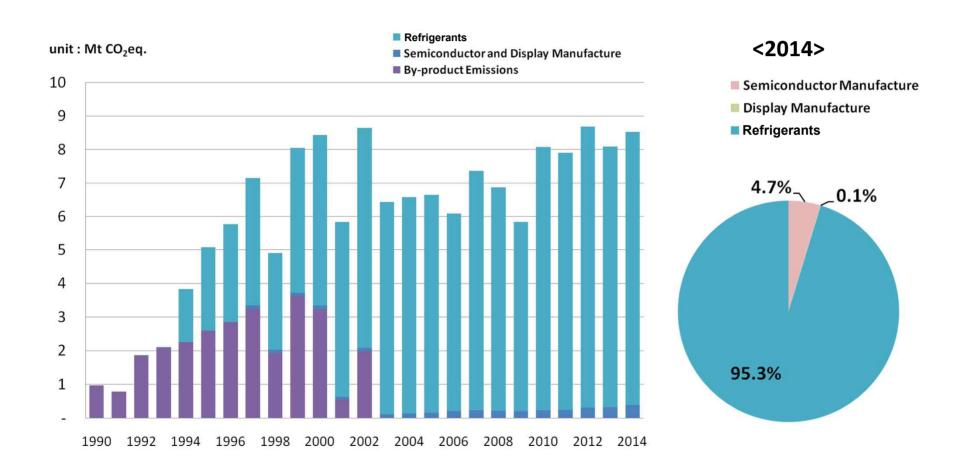


# F gas Emission Trends by Gas



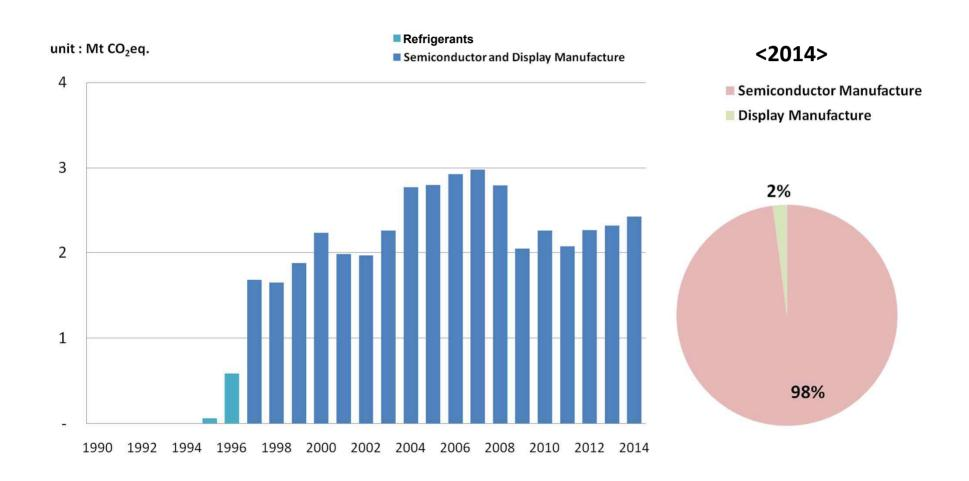


## **HFC Emission Trends by Sub-categories**



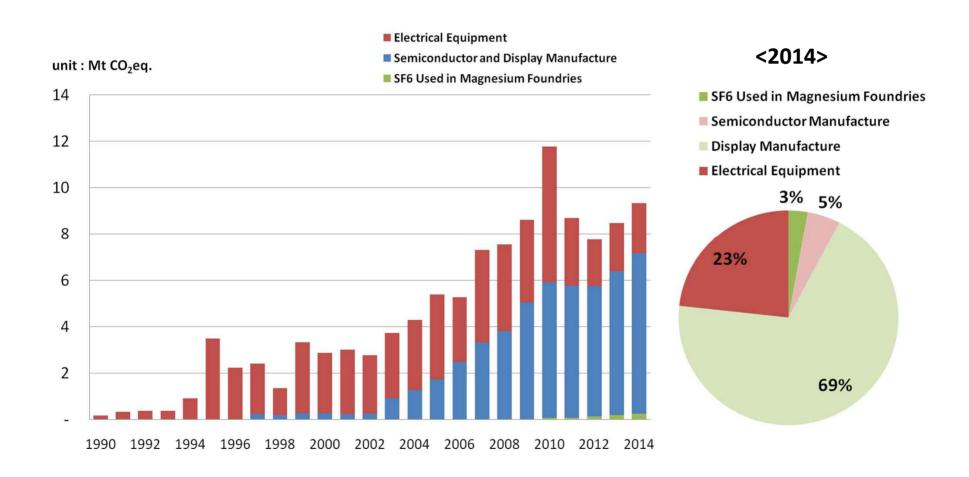


# **PFC Emission Trends by Sub-categories**



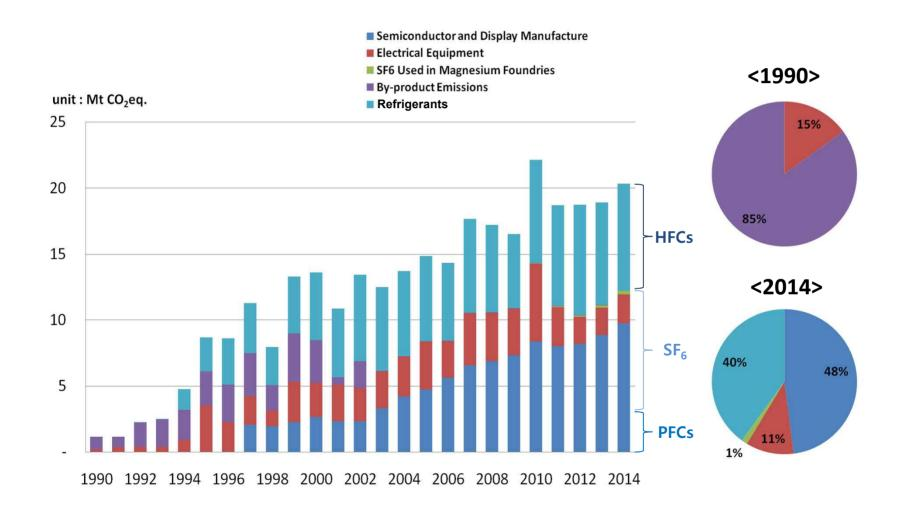


# **SF**<sub>6</sub> Emission Trends by Sub-categories





## F gas Emission Trends by Sub-categories





# Improvement Plan

## Completeness

- Try to acquire the activity data
  - (2C3) Aluminium Production (PFCs, 1990)
  - (2C4) SF<sub>6</sub> Used in Aluminium Foundries (1990)
  - (2E2) Fugitive Emissions
  - (2F1~2F6) ODS substitutes by category (refrigeration, foam blowing, etc.)

## Uncertainties

- Most of the uncertainties are not calculated when collecting activity data from companies or an agency
- Will review and improve the method

# Thank you